

simple. effective. unique.

# Past, Present + Future

True Potential LLP Annual Report 2017



# Past. Present. Future.

This year marks the tenth anniversary since True Potential set out on its journey to revolutionise the way Wealth Management is delivered. Ten years on, we invite you to look back on our biggest achievements from the past, learn of our present successes and glimpse into our future to see how the revolution will continue.

# **Financial Highlights**

Turnover

£99m

Group Profit

£24m

Client Site Logins

849,478

New Auto Enrolment Clients

20,269

Number of impulseSave® Transactions

17,724


# **Contents**


- 6 Foreword by the Chairman
- 8 The Past
- 10 Key Milestones
- 14 The Present
- 16 BeliefsValuesTackling the Savings GapAwards
- 22 **2017 Highlights**
- 24 Our Offer

True Potential Investor
True Potential Wealth Management
True Potential Adviser Services
Auto Enrolment
Accountants
Pensions Freedoms

- 28 Technology Update
- True Potential Investments
   Investment Approach
   Growth on Platform
   Wealth Strategy Fund Range Update
   Portfolio Performance
- 32 The Future
- 34 Always Moving Forward

10





16



### **Financial Statements**

- 37 Members and advisers for the year ended 31 December 2017
- 38 Members' report for the year ended 31 December 2017
- 40 Independent auditors' report to the members of True Potential LLP
- 42 Consolidated profit and loss account for the year ended 31 December 2017
- 43 Consolidated balance sheet as at 31 December 2017
- 44 Partnership balance sheet as at 31 December 2017
- 45 Consolidated statement of changes in equity for the year ended 31 December 2017
- 47 Partnership statement of changes in equity for the year ended 31 December 2017
- 49 Consolidated statement of cash flows for the year ended 31 December 2017
- 50 Statement of accounting policies for the year ended 31 December 2017
- 52 Notes to the financial statements for the year ended 31 December 2017

24



28



20



# Foreword by the Chairman

# A Decade of Success

In last year's report I finished with the statement that the future looks particularly bright. That proved to be something of an understatement. In 2017 we increased turnover by 43% to £99 million (22% in 2016); increased profit by 61% to £24 million (20% in 2016); our assets on our Platform increased by 40% to over £6.8 billion; and our unique Advanced Diversification True Potential Portfolios increased by 129% to £3.8 billion. The aim of these Portfolios is simple - reduce risk whilst increasing performance. They performed exactly as planned, ranging from 4% growth over the year for the Defensive Portfolio up to 13.5% for our Aggressive Portfolio.

As further background, since launch in October 2015 the Balanced + Portfolio has grown by 28.8% and the Aggressive Portfolio by 41%.

We've achieved many successes since we set up the business in 2007. Key Milestones of the decade are available on page 10. The main focus has been constructing a value chain from the customer right through to managing their money, all within the True Potential Group.

The efficiency this brings means much lower cost of ownership to the client, with hugely increased diversity of holdings to avoid the risk of having "all eggs in one basket", and we have only just begun that journey. The effectiveness of our offer is the reason why our results are so good.

Customers seem to like what we are doing. We want to, and we will, do much more.

During 2018 we will replace our current Investment Platform with a brand-new version, built totally in-house and incorporating Blockchain technology. We are starting the testing phase of this in the next few weeks. This will give us total control over trading, technology, reporting and of course costs. We will also, be the first Investment Platform in the UK to be using Blockchain at its heart, at first to audit our own systems, but increasingly to interact with others to produce greater clarity and certainty in both the supply chain and our own customer value chain.

We continued to attract awards during the year, going on to win the prestigious European Business of the Year Award, where we were up against 33,000 other European businesses. This covered all business classes, not just financial services.

2017 was judged by us to be a good year for the UK, of course some business commentators would disagree, but frankly I fail to understand what they are judging the UK against. We are one of the major economies in the world and have influence far in excess of nearly everyone else. It's a great country to be in. However, every bit of good news seems to be met with the adage "despite Brexit". Every piece of bad news is

"because of Brexit". True Potential really doesn't care. Our founding philosophy has been that we live in unpredictable times, and that should be thought of as normal. If that is the case then we should thrive on chaos and unpredictability, which I see as the more natural order of things.

When the Bank of England can't tell us what inflation has been over the last 12 months, until the final day, then why put any faith in biased reports predicting how things will work and what the GDP will be in 15 years' time - I think that is utter poppycock. We believe that we are an Anti-Fragile firm, with our partners all having skin in the game - invested in the company and the same funds our clients invest their money in. We believe this is a winning combination.

Our firm and our funds work with a long-term aim, but a short-term (very short) focus on what will work now and for the near future. If it doesn't, we quickly change it and try something else, without risking the business or any funds in the meantime. We put to one side sufficient energy, resources and of course profit to constantly try new ways.

Byhod

**David Harrison**Managing Partner, True Potential LLP

# **Our Top Successes**

# We Are 10 Years Old

With more than 20 of the original founding partners still with us - a testimony to success, energy, and good genes.

# We Built an Award Winning Adviser Platform

Our Platform now serves nearly 3,000 financial advisers.

# We Launched Our Own Investment Platform

Which was seamlessly integrated into the existing Adviser Business Platform.

# Exclusive Deals

Our distribution size has allowed us to strike exclusive and hugely beneficial deals with worldwide leading investment houses; UBS, Allianz, Goldman Sachs Asset Management, Columbia Threadneedle, Schroders, SEI, Close Brothers, 7IM and soon BMO and HSBC.

# We Launched Our Workplace Pension

We gained permission to be a Pensions Administrator, then launched our own Auto Enrolment Workplace Pension, catering for over 150.000 employees.

# **Our Top Successes**

# A World First, impulseSave®

We created a world first technology that allows clients to invest in seconds, with one click, on the go, with as little as £1.

# We Built Our Own True Potential Investments Funds

Then merged these into our flagship product, the True Potential Portfolios. We now have over £3.8 billion in our Portfolios and over £4.6 billion in True Potential Investments Funds.

# We Pioneered Our Advanced Diversification Process

With the aim of reduced risk and increased performance, our Advanced Diversification uniquely creates the ability for a client to be invested across all asset classes, relevant countries and investments styles, inside one risk-rated Portfolio.

# FTV Capital Investment

In 2016 we gained investment from leading San Francisco and New York private equity firm, FTV Capital.

# European Business of the Year 2017

We won the European Business of the Year award at the European Business Awards held in Dubrovnik, from an original list of over 33,000 businesses.



8 office system. true potential True Potential LLP Annual Report 2017 www.tpllp.com

# Past. Present. Future.

# From the Very Beginning

We always had the ethos that leadership and technology would be the key values that formed True Potential. We always believed we had to take the lead, and have never followed what others were doing.

# A Decade to Reflect

# **Key Milestones**

A selection of our achievements and highlights over the last 10 years.



2007 True Potential Launch - Client Site Built



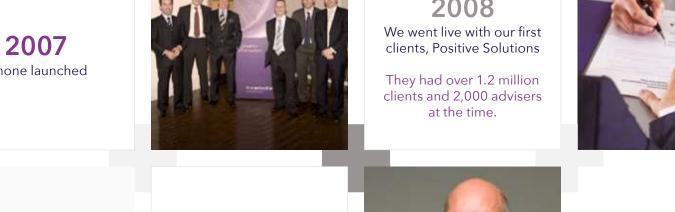
All time Client Site logins 3,384,266.



iPhone launched




2008





2008 App Store launched





2010
The Business Secretary,
Vince Cable, promises a
"very radical" overhaul of
the State Pension system.





2009 We Launched Our Mobile App



Hundreds of thousands of public sector workers went on strike across the UK over planned pension changes.

2011



2010
Launch of
True Potential Wealth
Management

**2011**True Potential Wealth Platform goes live





# 2012

Auto Enrolment is introduced by law in the UK.





# 2012

True Potential Wealth Management sees a sharp increase in Partners. Nearly 200 Wealth Management Partners join within the year.



# 2014

Launch of world first impulseSave®



7,215 impulseSave® transactions, were made in 2014.





# 2013

We launched a £1.4 million partnership with the Open University.





2016
We gained significant investment from American private equity group FTV Capital.





2015
Launched our True
Potential Portfolios



**2017**European Business of the Year Winner



2017
The Government announce a rise in the State Pension age. This will be phased between 2037 and 2039.





# Past. Present. Future.

# Onwards and Upwards

2017 has been an outstanding year for our business. We've added value to our client proposition, whilst increasing profits by 61%. Our growth has been unrivalled and we have even gone on to beat 33,000 organisations to become the European Business of the Year.

# Beliefs

More than a simple set of statements, our beliefs have guided our business decisions and will continue to do so.



# **Our Mission**

Revolutionise the way Wealth Management is delivered.

# **Our Vision**

Use technology to drive change and to deliver innovative solutions that are built for the future, and that of our clients.

# **Our Promise**

We will deliver services and strategies that are: Simple. Effective. Unique.

# Values



Women in Senior Roles	%	
Within True Potential	31%	
Within Financial Services	14%	
Within the UK	15%	



Average Company Salary	±'s
Within True Potential	£29,820
Within the UK	£26,000
Within the North East	£24,000



Executive Gender Pay Gap	%
Within True Potential	5%
Within the UK	11%
Within Financial Services	31%



Staff Turnover	%
Within True Potential	6%
Within Financial Services	13%
Within the UK	15%



Apprenticeships per Organisation	No.
Within True Potential	11
Within the UK	4

### Innovation

When we design a new strategy or service, we ask ourselves – is this an innovation? By challenging ourselves to develop only the most innovative ideas, we produce the best for our clients.

### Leadership

We are not, and never will be, followers. Our aim is to lead the financial services industry forward by example.

### **Agility**

We believe that being able to move quickly is vital. That's why we operate in a way that enables us to develop, test and improve our ideas at speed.

# **Empowerment**

We believe in empowering clients to understand their finances better and empowering advisers to serve their clients more effectively.

### Creativity

We never hold back from developing creative and exciting ideas, no matter how different they may be to what's in the market. This helps us deliver innovative strategies and services to advisers and clients.

# Tackling the Savings Gap

'Tackling the Savings Gap' is an ongoing and long-term project to change the way the UK approaches saving and investment. Since 2013 we have produced quarterly surveys which have shown that there must be a fundamental shift in attitudes to saving if Britons are to live comfortably in the future.

### **Key Stats**

# Educated over 350,000 adults



Through our partnership with the Open University

# 15% of UK workers are self-employed



Most of which do not have a pension

# 38% of millenials own their home



71% of these had financial help from their parents

### **Knowledge Gap**

The financial education institution we run in partnership with the Open University has now educated over 350,000 adults in personal finance in the last three years. With millions of savers struggling to understand exactly how to get their finances in order, we are continually looking at ways of stepping up the programme to increase its impact on financial awareness and therefore help narrow the Savings Gap.

The True Potential Centre for the Public Understanding of Finance recently secured £500,000 funding from the Money Advice Service (MAS) to conduct research into links between consumer behaviour and economic theory. The MAS grant is the biggest ever handed out for this type of research, which will specifically investigate the impact of financial education on consumer behaviour.

### **Agility Gap**

The agility gap looks at the regulatory framework surrounding savings and investments and how this affects consumer behaviour.

In our latest study we looked at the Autumn Budget for pension savers, as the Chancellor announced an increase in the lifetime allowance from £1 million to £1.03 million. Although many feel that their pension pot will never reach this threshold, a stock-market flurry could turn a relatively modest pension pot into one nearing seven figures. We believe that the Government is sending out the wrong signal as more cautious savers may stop well short of the million-pound mark in fear of markets tipping them into taxable territory.

The Government published its long-awaited Automatic Enrolment Review in December. The report recommended to lower the age of enrolment to 18 and suggested ways to get the self-employed on board. We have highlighted the importance of getting the self-employed saving for their retirement, as 15% of UK workers are now self-employed.

Yet without being auto-enrolled into pension schemes as employees are, many are failing to do so.

### **Technology Gap**

Technology has an integral role to play in closing the UK Savings Gap. True Potential's own impulseSave® is a prime example of the power of technology to transform saving habits. Only 38% of millennials own their own home and 71% of these millennials have had help from their parents to pay for mortgage deposit contributions. Although these figures are alarming, we believe that they can be solved through easy to use technology such as impulseSave®, which is redefining the way in which we save. Since its launch in 2014, impulseSave® ,which

# enables savings and investments from as little as £1, has facilitated over £95 million worth of investments.

The next step is to make overall personal financial management as simple as possible. Often at the heart of poor debt management, and an inability to save for the future, is not a shortage of funds, but a lack of regular attention to monthly incomings and outgoings.

Our Personal Finance feature, launched this year, is a smarter way to manage multiple bank accounts, credit cards and savings accounts. The technology categorises spending to allow for better clarity on spending habits, as well as keeping users on track to achieve their saving goals via Smart Alerts.







# **Awards**

It's been a record-breaking year on the award front. We are very proud to have been recognised with a further nine awards this year, adding to the many more collected across the decade.





# February

We were awarded the 'Customer Experience Innovation Firm of the Year' at the Finance Monthly Fintech Awards.

# March

'The Guardian's Business Partnership Award' was the next to be picked up by our Senior Partners. This award recognised our partnership with the Open University to create the True Potential Centre for the Public Understanding of Finance. We have committed £1.4 million in a five year programme of financial support for the Centre, with the aim of enhancing the public's understanding of personal finance issues.

Our market leading technology was recognised at the FSTech Awards, where we won Online Technology Provider of the Year.

# May

The most notable award of the year came at the European Business Awards, held in Dubrovnik. We went on to steal the show, coming away with the coveted 'Business of the Year Award' as well as being named as a 'Ruban d'Honneur' winner.



# June

For the sixth consecutive year, we won 'Best Support Service' category at the Money Marketing Awards.
We also picked up the 'Best Use of Technology by an Adviser' award, which acknowledges the ongoing work by our in-house development team.

# September

We won again at the Schroders UK Platform Awards, this time winning the Best Platform Provider (AUM up to £15 billion).

# October

At the Money Age Awards, we picked up two trophies. These were the Innovation in Consumer Finance Award and Wealth Management Firm of the Year.

# 2017 Highlights

This year has been our best to date, as we have added scope to every area of the business. Turnover is up 43% to £99 million, whilst profits have grown by 61% to £24 million.

**Total AUA** 

£6.8bn



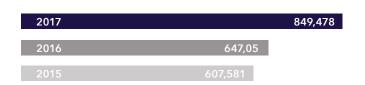
**Total AUA in True Potential Portfolios** 

£3.8bn




**Client Site Logins** 

849,478



**Total Employers Signed up to Auto Enrolment** 

20,269



**Group Turnover** 

£99m

2017 £98.9m
2016 £69.2m
2015 £56.7m

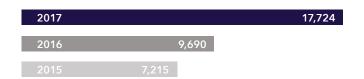
**Group Profit** 

£24m

2017		£23.8m
2016	£14.8m	
2015	£12.4m	

Number of impulseSave® Transactions

17,724




True Potential Wealth Management Partners

481



# Our Offer

There are many cogs which help turn the True Potential wheel and each have their own part to play in adding to our success.



### **True Potential Investor**

True Potential Investor is designed to enable consumers to do more with their money. We combine our award winning technology with investment products such as the True Potential Portfolios, which benefits from our Advanced Diversification process and expert oversight and review.

This year we have reduced the minimum initial investment contribution from £50 to £1, with the aim of lowering the barriers to investing. Our Personal Finance feature, launched in August, links all bank accounts to one place, automatically tracking spending and giving the client a clearer picture of where their money is going.

2017 has also been a record breaking year for True Potential Investor in terms of client logins with **over**224,000 total logins across the year.

**Total Client Site Logins** 

224,401

### **True Potential Wealth Management**

The number of Wealth Management Partners continues to grow with 481 restricted advisers benefiting from our first class technology.

2017 has been a year of positive change throughout the firm, bringing greater harmony and synchronisation of advice, **resulting in a 32% increase in turnover.** 

Not only that, 2017 became the year that True Potential Wealth Management became a fully restricted firm, allowing our Partners to spend more time empowering their clients to understand and create their financial goals.

Clear and concise technology has always been at the forefront of our financial advice. This is evident through our award winning platform, which allows clients to easily track their investments without the need for constant reassurance from their financial adviser.

### **True Potential Adviser Services**

For a decade we have been providing directly authorised advice firms a business administration platform, daily commission and fee accounting, compliance monitoring and system service support.


Much of our value comes from our ability to deal with scale. True Potential Adviser Services is one of the largest adviser service providers in the UK today, now with 666 directly authorised firms and over 2,500 advisers.

We continue to improve our own efficiencies and over the past 12 months, we've collected more than £260 million (25% increase on last year) of fees and commissions.

We have completed more than 800

We have completed more than 800 Gabriel RMAR Reports on behalf of our advisers. We've also reconciled and processed over 450,000 statements, on a same day basis.

Throughout 2017, we continued to work closely with firms through one-to-one engagement at our Head Office and adviser offices. We invest heavily in our support team of which 50 members of staff are based at Head Office.





Total Contributions Since Launch

£34m

Employers Signed Up In 2017

11,988

Total Employees Registered

151,127

### **Auto Enrolment**

As a Pensions Regulator approved workplace pension provider, we combine our award-winning technology with our fully integrated system to provide a market leading auto enrolment service.

Auto enrolment is well on track to hit the Government's target of 10 million employees by 2018. We deliver free auto enrolment services to over 150,000 employees across the UK, adding £34,003,961 of contributions since launch, 71% of this in 2017.

We have also had a successful year in terms of the amount of employers signed up to auto enrolment with 11,988 employers signing up to our scheme this year, which is up from the 7,311 that joined in 2016.

This is because unlike most pension providers, we aim to service businesses of any size, no matter how big or small.

### Accountants

We work with 2,270 accountancy practices to deliver a pain free auto enrolment solution to any size business.

Our service is free for both accountants and employers and is integrated with many different payroll providers.

Introduced this year, our Wealth Hub brings a unique and effortless system to accountants, enabling them to reduce administration, save time and offer an even better service to their clients.

# Pensions Freedoms

Helping deliver the Government's objective of giving retirement control, flexibility and transparency to the UK consumer, True Potential Wealth Management has worked in a number of key areas.

### Trustees

During 2017 we gave advice on an individual case by case basis to deferred members considering a transfer out of their final salary pension scheme. We now have the capacity, credentials and experience to deal with bulk transfer exercises by forging relationships with consulting actuary firms to deliver an outstanding service and proposition to clients.

This will be an important area for True Potential Wealth Management in 2018, as we look to expand into this market with an innovative and cost-efficient approach.

### **End Consumer**

Since the introduction of new pension freedoms in 2015, many members of final salary pension schemes have enjoyed new options and flexibilities. A growing number of consumers have successfully transferred their final salary pensions with True Potential Wealth Management in 2017 and this will continue into 2018.

### **Financial Advisers**

Over 2017 we saw a large increase in the need for occupational pension transfer advice. As it is the law to take advice on values over £30,000, we have increased the number of Pension Transfer Specialists we have in the business.

As a further enhancement we have upgraded our systems to ensure that our advisers continue to use streamlined technology. This allows our Pension Transfer Specialists to efficiently work with clients to ensure they get a superior advice service.

Final Salary pension transfers require advice by law if they are above

£30,000

For some, transferring out of a final salary pension scheme can be life changing and it is an important decision. True Potential Wealth Management has a dedicated team of qualified Pension Transfer Specialists to help and advise people on what could be the right option for them.

# Technology Update


Embracing technology is always at the forefront of what we do. All our technology is built in-house by a team of over 30 developers, enabling us to be responsive to changes in the market.

### **Personal Finance**

August saw the launch of our Personal Finance feature, which became available as part of the True Potential Investor.

This feature is free and gives clients an effortless experience in saving. It links all of the client's bank accounts to one place, tracks spending habits and gives the client a clearer picture of where their money is being spent.

Once the client's data is consolidated, they can then use this knowledge to adjust their budgets and goals and free up money to invest for their future. We have ensured that the technology utilises the very best encryption and security technology, allowing clients to have peace of mind that their financial accounts are safe.







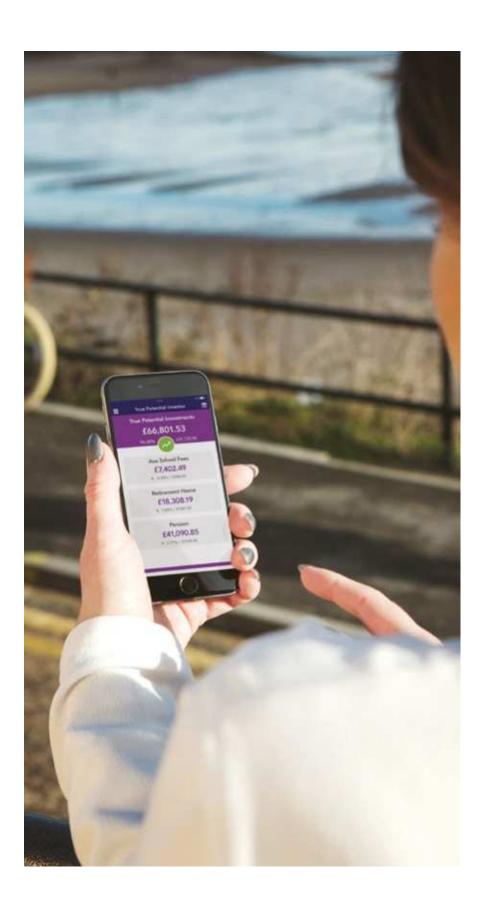
### impulseSave®

Our world-first top up technology, impulseSave® was launched in 2014 and has seen over £95 million invested since launch, 44% of that came from this year alone. There is still no one within the UK financial services industry who has been able to replicate impulseSave®, by allowing clients to invest in seconds.

Throughout 2017, we've seen an impressive growth of clients embracing this technology. We're helping our clients form the habits of long-term investors with a technology that's unmatched in the financial services industry.

Invested via impulseSave® in 2017

£41.4m



# True Potential Investments

Skin in the game; our Senior Partners are the first and leading investors on our Platform. Our clients trust their money with people who truly believe in what they are doing.



### **The Diversification Process**

Our Wealth Strategy Fund Range offers a complete single-manager investment solution, with exposure to different asset classes, industry sectors and geographic regions.

### Free Discretionary Fund Management

We use an agile asset allocation process to manage your funds, but unlike many fund managers we do not charge for managing your portfolio.

### **Expert Oversight and Review**

From our experienced Investment Team who combine global expertise and local knowledge, to our Fund Managers and Independent Investment Committee, we always put investors at the forefront of all our decisions.

# Growth on the Platform

We have seen a significant upscale in growth on our Platform which has now reached a total of £6.8 billion. This is up 40% year on year.

Unsurprisingly, our True Potential Portfolios have had a significant amount invested in them, with a further £2 billion added this year. The growth generated from the True Potential Investments Wealth Platform highlights the opportunities we have to expand our assets in future years.

Type of AUA	2017	Growth Y on Y
Portfolios	£3.8bn	129%
Investment Funds	£4.6bn	82%
Wealth Platform	£6.8bn	40%

Wealth Strategy Fund Range Update
We now have 28 funds under the True Potential
Investments banner, with an invested value of
£4.6 billion.

We have further strengthened our relationship with Goldman Sachs Asset Management (GSAM) with the launch of the True Potential GSAM Income Builder Fund in January and True Potential GSAM Balanced fund in December. Over £390 million has been invested into True Potential Goldman Sachs funds since launch and with Ongoing Charges Figures under 0.95%, the new funds represent excellent values for a strategy that offers further diversification of both assets and management style.

# Portfolio Performance

Our flagship investment product the True Potential Portfolios have continued to make excellent returns, despite many uncertain global events.

We believe this is due to our Advanced Diversification process which blends together multi-asset investment strategies in our investment approach. Added to this, we use expert oversight and review from our world class investment team to rebalance the True Potential Portfolios and further mitigate risk. We have seen exceptional growth this year, with AUA now reaching over £3.8 billion in the Portfolios since launch.

2017	Since Launch
4.00%	13.22%
5.29%	19.30%
6.22%	19.52%
6.33%	21.17%
8.31%	27.10%
8.89%	28.76%
6.80%	24.37%
10.86%	34.90%
12.86%	34.58%
13.54%	41.03%
	4.00% 5.29% 6.22% 6.33% 8.31% 8.89% 6.80% 10.86% 12.86%





# Past. Present. Future.

# There's Always Room For Improvement

Constantly looking to improve and adapt is the key to growing a successful business. The future is both exciting and a huge opportunity to add to our story.

# The Future

# Always Moving Forwards

We will continue to positively adapt to changes in our environment in order to be 'Anti-Fragile' in times of economic downturn.

# Our founding principles will always provide a stable foundation for future success:

"To use technology to drive change and deliver innovative solutions that are built for the future and that of our clients."

We pride ourselves on becoming first movers wherever we can be. We are showing this in the near future with our Blockchain and Personal Finance plans.

# Blockchain

Blockchain is a digital ledger of economic transactions that can be programmed to record virtually anything of value.

We are going to be the first financial services company to incorporate this technology into our Platform.

The Platform will be brand new, built internally and will incorporate the latest Blockchain technology. This gives us even greater strategic and economic advantages that will filter through to our client offer.

# **Personal Finance**

Introduced in late 2017, our Personal Finance tool allows clients to track spending habits by linking all their accounts to one place. Our aim is to further develop the usability and robustness of the feature in 2018.

Although we believe that technology will be at the forefront of tackling the future savings gap, Government Policy and education also need to be aligned.

### **Political Savings Debate**

The debate around savings is split into three key themes. These are:

- Improving consumer overall savings
- Reducing debt and consumer credit
- Increasing household saving and help with financial planning

We believe that we can positively impact the way households save and plan financially.

We have been continuing to campaign for the Government to increase the tax free ISA allowance further. This year saw the ISA allowance increase from £15,240 per person to £20,000, however, we believe that this should be further increased to £25,000.

Over the last six years that we have been campaigning to increase ISA allowances, they have gone up and so have ISA contributions.

The Government published its long-awaited Automatic Enrolment Review in December, recommending new ways in order to get the self-employed on board. This has now been postponed as the Government seeks to test possible solutions and legislate by 2022. We highlighted the importance of getting the self-employed saving for their retirement in our Q3 issue of 'Tackling the Savings Gap' as 15% of UK workers are now self-employed. We believe that this is an issue which must be tackled head on and we encourage the Government to revert back to its bold tactics which brought about previous successes.



# **Education and Social Mobility**

True Potential has always been an advocate of social mobility, aiming to provide high paid sustainable tech jobs for the North East.

Over the last ten years we've embodied our core values by employing from local universities, investing in young people, and backing quality apprentice schemes which provide a solid foundation for future success. It is this ideology which aided the creation of the Harrison Centre for Social Mobility; a philanthropic organisation set up in November by our managing partner David Harrison. True Potential is a seed financial backer of the Harrison Centre, aiming to provide future funding to projects across the North of England.

# Regulation

We agree that the principle of regulation is important for both the client and the financial sector. However, by trying to protect the consumer with risk warnings we are in fact, sending the consumer to unregulated investments such as cryptocurrencies and low returning ISAs.

We believe the FCA need to look at the balance of what is actually helping the consumer and what is actually pushing the consumer to the unregulated markets. Our advice to anyone, is and always will be, to seek a regulated expert.

# Table of contents

- 37 Members and advisers for the year ended 31 December 2017
- 38 Members' report for the year ended 31 December 2017
- 40 Independent auditors' report to the members of True Potential LLP
- 42 Consolidated profit and loss account for the year ended 31 December 2017
- 43 Consolidated balance sheet as at 31 December 2017
- **44** Partnership balance sheet as at 31 December 2017
- 45 Consolidated statement of changes in equity for the year ended 31 December 2017
- 47 Partnership statement of changes in equity for the year ended 31 December 2017
- 49 Consolidated statement of cash flows for the year ended 31 December 2017
- 50 Statement of accounting policies for the year ended 31 December 2017
- 52 Notes to the financial statements for the year ended 31 December 2017

Registered number OC380771

# Members and advisers

# Managing board members

David Harrison (Managing Partner)

Neil Johnson

Mark Henderson

Daniel Harrison

Earl Glasgow

Mike Edwards (Non-executive) Resigned 28 February 2017

George Peebles (Non-executive)

Peter Coward (Non-executive)

Brad Bernstein (Non-executive)

Kyle Griswold (Non-executive)

# Registered office

Newburn House

**Gateway West** 

Newburn Riverside

Newcastle upon Tyne

**NE15 8NX** 

# **Bankers**

The Royal Bank of Scotland plc 1 Trinity Gardens 2nd Floor Broadchare Newcastle upon Tyne

NE1 2HF

# **Independent auditors**

PricewaterhouseCoopers LLP
Chartered Accountants and Statutory Auditors
Central Square South
Orchard Street
Newcastle upon Tyne
NE1 3AZ

# Members' report for the year ended 31 December 2017

The members present their report and the audited consolidated financial statements for the year ended 31 December 2017.

# **Designated members**

The following designated members have held office during the year and to the date of signing of the financial statements:

David Harrison (Managing Partner) Neil Johnson Mark Henderson Daniel Harrison Earl Glasgow

# **Principal activities**

The principal activities of the group are the provision of financial advisory and investment management services, and support services to financial advisers.

# Policy on members' drawings

The overall policy for members' drawings is to distribute the majority of the profit during the financial year, taking into account the need to maintain sufficient funds to finance the working capital and other needs of the business. The Group Managing Board sets the level of drawings. Drawings and other distributions to members are not expensed in profit and loss but recorded directly in members' interests. Profits are distributed to True Potential Group Ltd.

# Members' profit shares

Any remaining profit after the members' drawings for the year is allocated to the members as set out in the partnership deed and approved by the Group Managing Board.

# Members' responsibilities statement

The members are responsible for preparing the Annual Report and the financial statements in accordance with applicable law and regulation.

Company law, as applied to limited liability partnerships by the Limited Liability Partnerships (Accounts and Audit) (Application of Companies Act 2006) Regulations 2008 (the "Regulations"), requires the members to prepare financial statements for each financial year.

Under that law the members have prepared the financial statements in accordance with United Kingdom Generally Accepted Accounting Practice (United Kingdom Accounting Standards, comprising FRS 102 "The Financial Reporting Standard applicable in the UK and Republic of Ireland", and applicable law). Under company law, as applied to limited liability partnerships, the members must not approve the financial statements unless they are satisfied that they give a true and fair view of the state of affairs of the limited liability partnership and of the profit or loss of the limited liability partnership for that period. In preparing the financial statements, the members are required to:

- select suitable accounting policies and then apply them consistently;
- state whether applicable United Kingdom Accounting Standards, comprising FRS 102, have been followed, subject to any material departures disclosed and explained in the financial statements;
- make judgements and accounting estimates that are reasonable and prudent;
- and prepare the financial statements on the going concern basis unless it is inappropriate to presume that the limited liability partnership will continue in business.

The members are responsible for keeping adequate accounting records that are sufficient to show and explain the limited liability partnership's transactions and disclose with reasonable accuracy at any time the financial position of the limited liability partnership and enable them to ensure that the financial statements comply with the Companies Act 2006 as applied to limited liability partnerships by the Regulations.

The members are also responsible for safeguarding the assets of the limited liability partnership and hence for taking reasonable steps for the prevention and detection of fraud and other irregularities.

# Statement of disclosure of information to auditors

The members confirm that so far as each member is aware, there is no relevant audit information of which the LLP's auditors are unaware; and that each member has taken all the steps that he ought to have taken as a member in order to make himself aware of any relevant audit information and to establish that the LLP's auditors are aware of that information.

# **Independent auditors**

The auditors, PricewaterhouseCoopers LLP, have indicated their willingness to continue in office, and a resolution that they be reappointed will be proposed at the annual general meeting.

On behalf of the members:

**David Harrison** 

Designated member

**Neil Johnson** 

Designated member

7 March 2018 Registered number OC380771

# Independent auditors' report to the members of True Potential LLP

# Report on the audit of the financial statements

### **Opinion**

In our opinion, True Potential LLP's group financial statements and limited liability partnership financial statements (the "financial statements"):

- give a true and fair view of the state of the group's and of the limited liability partnership's affairs as at 31 December 2017 and of the group's profit and cash flows for the year then ended;
- have been properly prepared in accordance with United Kingdom Generally Accepted Accounting Practice (United Kingdom Accounting Standards, comprising FRS 102 "The Financial Reporting Standard applicable in the UK and Republic of Ireland", and applicable law); and
- have been prepared in accordance with the requirements of the Companies Act 2006 as applied to limited liability partnerships by the Limited Liability Partnerships (Accounts and Audit) (Application of Companies Act 2006) Regulations 2008.

We have audited the financial statements, included within the Report and Financial statements (the "Annual Report"), which comprise: the consolidated balance sheet as at 31 December 2017 and the Partnership balance sheet as at 31 December 2017; the consolidated profit and loss account, the consolidated statement of cash flows, and the group consolidated statement of changes in equity for the year then ended and the Partnership statement of changes in equity for the year then ended; the accounting policies; and the notes to the financial statements.

# **Basis for opinion**

We conducted our audit in accordance with International Standards on Auditing (UK) ("ISAs (UK)") and applicable law. Our responsibilities under ISAs (UK) are further described in the Auditors' responsibilities for the audit of the financial statements section of our report. We believe that the audit evidence we have obtained is sufficient and appropriate to provide a basis for our opinion.

# Independence

We remained independent of the group in accordance with the ethical requirements that are relevant to our audit of the financial statements in the UK, which includes the FRC's Ethical Standard, and we have fulfilled our other ethical responsibilities in accordance with these requirements.

# Conclusions relating to going concern

We have nothing to report in respect of the following matters in relation to which ISAs (UK) require us to report to you when:

- the members' use of the going concern basis of accounting in the preparation of the financial statements is not appropriate; or
- the members have not disclosed in the financial statements any identified material uncertainties that may cast significant doubt about the group's and limited liability partnership's ability to continue to adopt the going concern basis of accounting for a period of at least twelve months from the date when the financial statements are authorised for issue.

However, because not all future events or conditions can be predicted, this statement is not a guarantee as to the group's and limited liability partnership's ability to continue as a going concern.

# Reporting on other information

The other information comprises all of the information in the Annual Report other than the financial statements and our auditors' report thereon. The members are responsible for the other information. Our opinion on the financial statements does not cover the other information and, accordingly, we do not express an audit opinion or any form of assurance thereon.

In connection with our audit of the financial statements, our responsibility is to read the other information and, in doing so, consider whether the other information is materially inconsistent with the financial statements or our knowledge obtained in the audit, or otherwise appears to be materially misstated. If we identify an apparent material inconsistency or material misstatement, we are required to perform procedures to conclude whether there is a material misstatement of the financial statements or a material misstatement of the other information.

If, based on the work we have performed, we conclude that there is a material misstatement of this other information, we are required to report that fact. We have nothing to report based on these responsibilities.

# Responsibilities for the financial statements and the audit

# Responsibilities of the members for the financial statements

As explained more fully in the Members' Responsibilities Statement set out on page 38, the members are responsible for the preparation of the financial statements in accordance with the applicable framework and for being satisfied that they give a true and fair view. The members are also responsible for such internal control as they determine is necessary to enable the preparation of financial statements that are free from material misstatement, whether due to fraud or error.

In preparing the financial statements, the members are responsible for assessing the group's and the limited liability partnership's ability to continue as a going concern, disclosing as applicable, matters related to going concern and using the going concern basis of accounting unless the members either intend to liquidate the group or the limited liability partnership or to cease operations, or have no realistic alternative but to do so.

# Auditors' responsibilities for the audit of the financial statements

Our objectives are to obtain reasonable assurance about whether the financial statements as a whole are free from material misstatement, whether due to fraud or error, and to issue an auditors' report that includes our opinion. Reasonable assurance is a high level of assurance, but is not a guarantee that an audit conducted in accordance with ISAs (UK) will always detect a material misstatement when it exists. Misstatements can arise from fraud or error and are considered material if, individually or in the aggregate, they could reasonably be expected to influence the economic decisions of users taken on the basis of these financial statements. A further description of our responsibilities for the audit of the financial statements is located on the FRC's website at: www.frc.org.uk/auditorsresponsibilities. This description forms part of our auditors' report.

### Use of this report

This report, including the opinion, has been prepared for and only for the members of the partnership as a body in accordance with the Companies Act 2006 as applied to limited liability partnerships by the Limited Liability Partnerships (Accounts and Audit) (Application of Companies Act 2006) Regulations 2008 and for no other purpose. We do not, in giving this opinion, accept or assume responsibility for any other purpose or to any other person to whom this report is shown or into whose hands it may come save where expressly agreed by our prior consent in writing.

# Other required reporting

# Companies Act 2006 exception reporting

Under the Companies Act 2006 as applicable to limited liability partnerships we are required to report to you if, in our opinion:

- we have not received all the information and explanations we require for our audit; or
- adequate accounting records have not been kept by the limited liability partnership, or returns adequate for our audit have not been received from branches not visited by us; or
- the limited liability partnership financial statements are not in agreement with the accounting records and returns.

We have no exceptions to report arising from this responsibility.

C-y 5

# **Gary Shaw (Senior Statutory Auditor)**

for and on behalf of PricewaterhouseCoopers LLP Chartered Accountants and Statutory Auditors Newcastle Upon Tyne 7 March 2018

# Consolidated profit and loss account for the year ended 31 December 2017

		2017	2016
	Note	£′000	£′000
Turnover	1	98,939	69,164
Cost of Sales		(54,930)	(38,119)
Gross profit		44,009	31,045
Administrative expenses		(20,175)	(16,171)
Operating profit	3	23,834	14,874
Interest payable and similar charges	4	(32)	(83)
Profit on ordinary activities before taxation		23,802	14,791
Profit for the financial year before members' remuneration and profit shares available for discretionary division among members		23,802	14,791
Other comprehensive income		-	-
Total comprehensive income		23,802	14,791

There is no difference between the profit for the financial year above and the historic cost equivalent.

# Consolidated balance sheet as at 31 December 2017

		2017	2016
	Note	£'000	£′000
Fixed assets			
Intangible assets	6	4,293	2,103
Tangible assets	7	2,538	2,072
		6,831	4,175
Current assets			
Debtors	9	25,050	8,955
Cash at bank and in hand		10,335	5,102
		35,385	14,057
Creditors: amounts falling due within one year	10	(11,939)	(6,926)
Net current assets		23,446	7,131
Creditors: amount falling due after more than one year	11	(746)	(503)
Net assets attributable to members		29,531	10,803
Members' other interests			
Members' capital		29,531	-
Other reserves		-	10,803
Total members' interests		29,531	10,803

These financial statements on pages 42 to 60 were approved by the board of members on 7 March 2018 and are signed on their behalf by:

David Harrison

Designated member

7 March 2018

Neil Johnson

Designated member

Registered number OC380771

# Partnership balance sheet as at 31 December 2017

		2017	2016
	Note	£′000	£′000
Fixed assets			
Intangible assets	6	221	40
Tangible assets	7	2,076	1,454
Tangible assets	8	72,248	2,265
		74,545	3,759
Current assets			
Debtors	9	13,545	1,262
Cash at bank and in hand		71	43
		13,616	1,305
Creditors: amounts falling due within one year	10	(57,884)	(36,823)
Net current liabilities		(44,268)	(35,518)
Creditors: amount falling due after more than one year	11	(746)	(503)
Net assets/(liabilities) attributable to members		29,531	(32,262)
Members' other interests			
Members' capital		29,531	-
Other reserves		-	(32,262)
Total members' interests		29,531	(32,262)

These financial statements on pages 42 to 60 were approved by the board of members on 7 March 2018 and are signed on their behalf by:

**David Harrison**Designated member

Designated member

7 March 2018

**Neil Johnson**Designated member

Registered number OC380771

# $Consolidated \ statement \ of \ changes \ in \ equity \ for \ the \ year \ ended \ 31 \ December \ 2017$

Group	Membe	ers' other interests		Loans and other debts due to members less any amounts due from	
	Members' capital	Other reserves	Total	members in debtors	Total members' interests
	£′000	£′000	£′000	£′000	£′000
At 1 January 2017	-	-	-	10,803	10,803
Profit for the financial year available for discretionary distribution among members	-	23,802	23,802	-	23,802
Members' interests after profit for the year	-	23,802	23,802	10,803	34,605
Divisions of profit	-	(23,802)	(23,802)	23,802	-
Distribution of profit	-	-	-	(34,605)	(34,605)
Member's capital contribution	29,531	-	29,531	-	29,531
Members' interests 31 December 2017	29,531	-	29,531	-	29,531

Partner drawings have been reduced by £6,745,246 in relation to a reimbursement by True Potential Group Limited in respect to services provided by those members in True Potential Group Limited.

Consolidated statement of changes in equity for the year ended 31 December 2017 (continued)

Group	Membe	ers' other interests		Loans and other debts due to members less any amounts due from members in	Total
	Members' capital	Other reserves	Total	debtors	members' interests
	£′000	£′000	£′000	£'000	£′000
At 1 January 2016	-	-	-	11,368	11,368
Profit for the financial year available for discretionary distribution among members	-	14,791	14,791	-	14,791
Members' interests after profit for the year	-	14,791	14,791	11,368	26,159
Divisions of profit	-	(14,791)	(14,791)	14,791	-
Drawings	-	-	-	(3,240)	(3,240)
Distribution of profit	-	-	-	(12,020)	(12,020)
Disposal of subsidiary		-	-	(96)	(96)
Members' interests 31 December 2016	-	-	-	10,803	10,803

# Partnership statement of changes in equity for the year ended 31 December 2017

Partnership	Membo	ers' other interests		Loans and other debts due to members less any amounts	
	Members' capital	Other reserves	Total	due from members in debtors	Total members' interests
	£′000	£′000	£'000	£′000	£′000
At 1 January 2017	-	-	-	(32,262)	(32,262)
Loss for the financial year available for discretionary distribution among members	-	(3,116)	(3,116)	-	(3,116)
Members' interests after loss for the year	-	(3,116)	(3,116)	(32,262)	(35,378)
Divisions of loss	-	3,116	3,116	(3,116)	-
Distribution of profit	-	-	-	(34,605)	(34,605)
Member's capital contribution	29,531	-	29,531	-	29,531
Profit from subsidiaries	-	-	-	69,983	69,983
Members' interests 31 December 2017	29,531	-	29,531	-	29,531

Partnership statement of changes in equity for the year ended 31 December 2017 (continued)

Partnership	Memb	ers' other interests		Loans and other debts due to members less any amounts due from	
	Members' capital	Other reserves	Total	members in debtors	Total members' interests
	£′000	£′000	£′000	£′000	£′000
At 1 January 2016	-	-	-	(14,467)	(14,467)
Loss for the financial year available for discretionary distribution among members	-	(2,550)	(2,550)	-	(2,550)
Members' interests after loss for the year	-	(2,550)	(2,550)	(14,467)	(17,017)
Divisions of loss	-	2,550	2,550	(2,550)	-
Drawings	-	-	-	(3,225)	(3,225)
Other distributions	-	-	-	(12,020)	(12,020)
Members' interests 31 December 2016	-	-	-	(32,262)	(32,262)

# Consolidated statement of cash flows for the year ended 31 December 2017 $\,$

		2017	2016
	Note	£′000	£′000
Net cash inflow from operating activities	13	13,553	14,319
Cash flows from investing activities			
Purchase of tangible fixed assets		(951)	(1,367)
Purchase of intangible fixed assets		(2,649)	(1,703)
Disposal of subsidiary (net cash)		-	(57)
Net cash outflow from investing activities		(3,600)	(3,127)
Cash flow from financing activities			
Interest paid		(32)	(83)
Payments to members		(5,074)	(15,260)
Increase in finance lease and loan		386	671
Net cash outflow from financing activities		(4,720)	(14,672)
Net increase/(decrease) in cash and cash equivalents		5,233	(3,480)
		2017	2016
	Note	£′000	£′000
Net increase/(decrease) in cash and cash equivalents		5,233	(3,480)
Cash and cash equivalents at 1 January		5,102	8,582
Cash and cash equivalents at 31 December	14	10,335	5,102

# Statement of accounting policies for the year ended 31 December 2017

# Statement of compliance

These financial statements are prepared in compliance with the Companies Act 2006 as applicable to LLPs, the Statement of Recommended Practice "Accounting by Limited Liability Partnerships" and applicable accounting standards in the United Kingdom, including Financial Reporting Standard 102, "The Financial Reporting Standard applicable in the United Kingdom and the Republic of Ireland" ("FRS 102"). The principal accounting policies, which have been applied consistently throughout the year, are set out below.

### **Basis of preparation**

These financial statements are prepared on the going concern basis, under the historical cost convention and in accordance with the companies Act 2006 as applicable to LLPs. The members consider this to be appropriate due to the cash generative and profitable nature of the group. The principal accounting policies, which have been applied consistently throughout the year are set out below.

### **Basis of consolidation**

The consolidated financial statements include the results of True Potential LLP and all of its subsidiary undertakings up to 31 December 2017. No profit and loss account for the parent partnership has been presented as permitted by Section 408 of the Companies Act 2006. Uniform accounting policies are used in all entities within the group.

### Turnover

Turnover represents fees received for the provision of financial advisory, investment management and support services to financial advisers. Turnover is recognised on a receivable basis and arises fully within the UK.

# Accounting judgements and estimates

The preparation of the financial statements in conformity with FRS 102 requires management to make estimates and assumptions that affect the reported amounts of revenue, expenses, assets and liabilities. The estimates and judgements are based on historical experience and contracted rates, including expectation of future events that are believed to be reasonable.

# **Tangible fixed assets**

Tangible fixed assets are stated at cost less accumulated depreciation. Cost includes the original purchase price of the asset and the costs attributable to bringing the asset to its working condition for its intended use.

Depreciation is provided at rates calculated to write off the cost of tangible fixed assets less estimated realisable value by annual instalments over their expected useful lives.

The rates applicable on a straight line basis are as follows:

**Fixtures, fittings and equipment** 10% - 33 1/3% **Short leasehold buildings** length of lease

# **Exemptions for qualifying entities under FRS102**

FRS 102 allows a qualifying entity certain disclosure exemptions, subject to certain disclosure exemptions, subject to certain conditions, which have been complied with including notification of, and no objection to, the use of exemptions by the Partnership's members.

The Partnership has taken advantage of the following exemptions in its individual financial statements:

From preparing a statement of cash flows, on the basis that it is a qualifying entity and the consolidated statement of cash flows is included in these financial statements, includes the company's cash flows.

# Intangible fixed assets and amortisation

Goodwill represents the excess of the fair value of the consideration given over the fair value of the identifiable net assets acquired. Goodwill is eliminated by amortisation through the profit and loss account over 10 years on a straight-line basis, which is the presumed useful economic life of goodwill under FRS 102. Other intangible fixed assets are stated at cost less accumulated amortisation.

Cost includes the original purchase price of the asset. Amortisation is provided at rates calculated to write off the cost of intangible fixed assets less estimated realisable value by annual instalments over their expected useful lives. The rates applicable on a straight line basis are as follows:

# Deferred Acquisition Costs 10% Software Licences 20%

Other intangibles - Amortisation is charged on an annual straight line basis over a period 10 years. Regular impairment reviews are carried out on the realisable value.

# **Operating leases**

Operating lease rentals are charged to the profit and loss account on a straight line basis over the lease term.

### **Provisions**

Provisions are recognised when there is a present obligation, as result of a past event, and it is probable that an outflow of economic benefits will be required to settle the obligation, and a reliable estimate of that obligation can be made. Provisions for restructuring measures are made when a detailed, formal plan for the measures exists and well-founded expectations have been created among those who will be affected by the measures.

# Investments in subsidiary undertakings

Investments in subsidiary undertakings are stated at cost less any provision for impairment in value.

### Income tax

Income tax payable on the LLP's profits is solely the personal liability of the individual members and consequently is not dealt with in these financial statements.

# **Pensions**

The group operates a defined contribution pension scheme. The assets of the scheme are held separately from those of the group in an independently administered fund. For defined contribution schemes the amount charged to the profit and loss account in respect of pension costs is the contribution payable in the year.

### **Financial instruments**

### i) Financial assets

Basic financial assets, including other debtors, cash and bank balances are initially recognised at transaction price. Such assets are subsequently carried at amortised cost using the effective interest method. At the end of each reporting period financial assets measured at amortised cost are assessed for objective evidence of impairment. If an asset is impaired the impairment loss is the difference between the carrying amount and the present value of the estimated cash flows discounted at the asset's original effective interest rate. The impairment loss is recognised in the profit or loss.

Financial assets are derecognised when the contractual rights to the cash flows from the asset expire or are settled, or substantially all the risks and rewards of the ownership of the asset are transferred to another party.

# ii) Financial liabilities

Basic financial liabilities, including trade and other payables are initially recognised at transaction price.

Debt instruments are subsequently measured at amortised cost, using the effective interest rate method. Trade payables are obligations to pay for goods or services that have been acquired in the ordinary course of business from suppliers. Accounts payable are classified as current liabilities if payment is due within one year or less. If not, they are presented as non-current liabilities. Trade payables are recognised initially at transaction price and subsequently measured at amortised cost using the effective interest method.

Financial liabilities are derecognised when the liability is extinguished, that is when the contractual obligation is discharged, cancelled or expires.

# Notes to the financial statements for the year ended 31 December 2017

# 1. Turnover

Turnover represents fees earned in respect of the financial services activities of the group. Turnover is attributable to the group's continuing principal activities and arose wholly within the United Kingdom.

# 2. Employee information

The monthly average number of employees during the year was:

	2017	2016
	Number	Number
Management and administration	140	147
	2017	2016
Staff costs:	£′000	£′000
Wages and salaries	3,064	3,484
Social security costs	290	501
Other pension costs	46	44
	3,400	4,029

# 3. Operating profit

This is stated after charging:

		2017	2016
		£′000	£′000
Depreciation of owned fix	xed assets	485	283
Amortisation of intangibl	e assets	459	141
Auditors' remuneration	- audit of group financial statements	48	51
	- other audit services	-	22
	- non-audit - taxation services	14	37
Operating lease rentals	- land and buildings	1,054	808

# 4. Interest payable and similar charges

	2017	2016
	£′000	£′000
Interest payable on borrowings during the period	32	83

# 5. Profit and loss account

As permitted by Section 408 of the Companies Act 2006, the parent partnership's profit and loss account has not been included in these financial statements. The parent partnership's loss for the financial year 2017 was £3,116,078 (2016: £2,550,170).

# 6. Intangible assets

Group	Other Intangibles	Total
	£′000	£′000
Cost		
At 1 January 2017	2,326	2,326
Additions	2,649	2,649
At 31 December 2017	4,975	4,975
Accumulated amortisation		
At 1 January 2017	223	223
Charge for the year	459	459
At 31 December 2017	682	682
Net book value		
At 31 December 2017	4,293	4,293
At 31 December 2016	2,103	2,103

Notes to the financial statements for the year ended 31 December 2017 (continued)

# 6. Intangible assets (continued)

Partnership	Other Intangibles	Total
	£′000	£′000
Cost		
At 1 January 2017	48	48
Additions	223	223
At 31 December 2017	271	271
Accumulated amortisation		
At 1 January 2017	8	8
Charge for the year	42	42
At 31 December 2017	50	50
Net book value		
At 31 December 2017	221	221
At 31 December 2016	40	40

# 7. Tangible assets

Group	Fixtures, fittings and equipment	Short leasehold buildings	Total
	£′000	£′000	£'000
Cost			
At 1 January 2017	3,529	77	3,606
Additions	951	-	951
At 31 December 2017	4,480	77	4,557
Accumulated depreciation			
At 1 January 2017	1,496	38	1,534
Charged during the year	475	10	485
At 31 December 2017	1,971	48	2,019
Net book value			
At 31 December 2017	2,509	29	2,538
At 31 December 2016	2,033	40	2,072

Notes to the financial statements for the year ended 31 December 2017 (continued)

# 7. Tangible assets (continued)

Partnership	Fixtures, fittings and equipment	Total
	£′000	£′000
Cost		
At 1 January 2017	1,608	1,608
Additions	926	926
At 31 December 2017	2,534	2,534
Accumulated depreciation		
At 1 January 2017	154	154
Charged during the year	304	304
At 31 December 2017	458	458
Net book value		
At 31 December 2017	2,076	2,076
At 31 December 2016	1,454	1,454

# 8. Investments in subsidiary undertakings

Partnership	Total £'000
Cost	
At 1 January 2017	2,265
Capital contribution	69,983
At 31 December 2017	72,248

All profits for the LLP's for the year are allocated to True Potential LLP as set out in the partnership deed. A members' capital contribution has been made to reinvest the profits back into the subsidiaries.

Registered address of the above investment in subsidiary is the same as the parent.

Details of investments held by the partnership are as follows:

Subsidiary undertakings	Country of registration	Proportion of ordinary shares held	Nature of business
True Potential Adviser Services LLP	England and Wales	100%	Provision of services to financial services distribution firms
True Potential Investments LLP	England and Wales	100%	Provision of a Wealth Platform
True Potential Wealth Management LLP	England and Wales	100%	Wealth Management Firm
True Potential Trustee Company Limited	England and Wales	100%	Pension Trustee

The directors believe the carrying value of the investments is supported by their underlying net assets.

Notes to the financial statements for the year ended 31 December 2017 (continued)

# 9. Debtors

		Group		Partnership
	2017	2016	2017	2016
	£′000	£′000	£'000	£′000
Amounts due from group undertakings	14,045	2,470	11,104	-
Other debtors	9,767	5,279	2,045	742
Prepayments and accrued income	1,238	1,206	396	520
	25,050	8,955	13,545	1,262

The balances owed by group undertakings are all unsecured, interest free and have no fixed date of repayment.

# 10. Creditors: amounts falling due within one year

		Group		Partnership
	2017	2016	2017	2016
	£′000	£′000	£'000	£′000
Trade creditors	1,450	1,988	217	205
Amounts due to group undertakings	-	-	56,654	36,209
Taxation and social security	400	370	160	151
Pension Contributions	24	11	13	5
Other creditors	6,878	2,873	2	5
Accruals and deferred income	2,876	1,516	527	80
Finance loan	311	168	311	168
	11,939	6,926	57,884	36,823

The balances owed by group undertakings are all unsecured, interest free and have no fixed date of repayment.

# 11. Creditors: amounts falling due after more than one year

		Group		Partnership
	2017	2016	2017	2016
	£′000	£′000	£′000	£′000
Finance Loan	746	503	746	503

# 12. Total members' interests

Members' capital contributions are determined by reference to the working capital needs of the business. Individual members' capital contributions are set by the Group Managing Board.

Loans and other debts due to members rank in priority to other unsecured creditors.

# 13. Notes to the statement of cash flows

Reconciliation of operating profit to net cash inflow from operating activities

	2017	2016
	£′000	£′000
Profit for the financial year	23,802	14,791
Net interest expense	32	83
Operating profit	23,834	14,874
Depreciation	485	283
Amortisation of intangibles	459	141
Increase in debtors	(16,095)	(2,722)
Increase in creditors	4,870	1,743
Net cash flow from operating activities	13,553	14,319

Notes to the financial statements for the year ended 31 December 2017 (continued)

# 14. Analysis of changes in net funds

	At 31 January 2017	Cash flow	At 31 December 2017
	£'000	£′000	£'000
Cash at bank and in hand	5,102	5,233	10,335
Net funds	5,102	5,233	10,335

# 15. Operating lease commitments

The group had the following future minimum lease payments under non-cancellable operating leases expiring for each of the following periods:

	2017	2016
	£′000	£′000
Not later than one year	759	218
Later than one year and not later than five years	2,414	2,456
Later than five years	1,971	2,434
	5,144	5,108

# 16. Related party transactions

The company has taken advantage of the exemption in FRS 102 para 33 'Related party disclosures' not to disclose transactions with other members of the Group headed by True Potential Group Limited, on the grounds that it is a wholly owned subsidiary of True Potential Group Limited, whose financial statements are publicly available. There were no other related party transactions in the year (2016: none).

# 17. Ultimate controlling party

The ultimate parent undertaking and controlling party is True Potential Group Limited, a UK registered Limited Liability Company. Copies of the parent's consolidated financial statements can be obtained from Newburn House, Gateway West, Newburn Riverside, Newcastle upon Tyne, NE15 8NX.



simple. effective. unique.